



### **Inception Series**

Part No: AHP5354A.07.0100C

### Description

GNSS L1/L5 Active Patch with 2 Stage LNA & 100mm 1.37 and I-PEX MHFI(U.FL)

### Features:

Low-profile Active Multiband GNSS Patch Bands Covered:

- BeiDou (B1/B2a)
- GPS/QZSS (L1/L
- GLONASS (G1)
- Galileo (E1/E5a)

Dims: 70mm x 70mm x 9.3mm Custom Cables and Connectors Available RoHS & Reach Compliant

### www.taoglas.com



1.	Introduction	3
2.	Specification	4
3.	Mechanical Drawing	7
4.	Packaging	8
5.	Antenna Characteristics	9
6.	Radiation Patterns	14
7.	LNA Characteristics	19

Changelog

Taoglas makes no warranties based on the accuracy or completeness of the contents of this document and reserves the right to make changes to specifications and product descriptions at any time without notice. Taoglas reserves all rights to this document and the information contained herein. Reproduction, use or disclosure to third parties without express permission is strictly prohibited.





### Introduction

1.



The Taoglas **Inception Series AHP5354A**, is a multi-band GNSS, high-performance directional antenna for high precision GPS and BeiDou accuracy and fast positioning. It is the active version of the successful HP5354 Inception 'Patch within a Patch'. It utilizes the compact 35 x 35 x 4mm advanced wide-band ceramic patch antenna with optimized gain for GNSS bands. Bands covered include BeiDou (B1/B2a), GPS/QZSS (L1/L5), GLONASS (G1) and Galileo (E1/E5a).

Typical Applications Include:

- Autonomous Robotics
- Precision Agriculture

Navigation & TransportationAutonomous Vehicles

5254A bas been tuned and tested on a 70 x 70mm ground r

The AHP5354A has been tuned and tested on a 70 x 70mm ground plane and exhibits excellent radiation patterns and tight axial ratio. The AHP5354A has been optimized to cover the bands required for the next generation of L1/L5 GNSS receivers that are currently on the market.

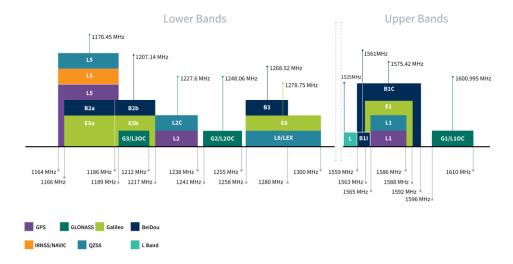
The AHP5354A has been designed to be a premium solution for high precision GNSS systems, by including the L5 Band for High Precision GNSS positioning. The active patch can be easily integrated into devices via the mounting holes on the corner of the PCB.

The AHP5354A comes with 100mm of 1.37 micro coax cable and an I-PEX<sup>®</sup> MHF-1 connector as standard but these are fully customizable to suit your specific application. For further information on how to integrate and test this antenna in your device please contact your regional Taoglas customer support team.



## 2. Specification

GNSS Frequency Bands					
GPS	L1 1575.42 MHz	L2 1227.6 MHz	L5 1176.45 MHz		
	-				
GLONASS	G1 1602 MHz	G2 1248 MHz	G3 1207 MHz		
	-				
Galileo	E1 1575.24 MHz	E5a 1176.45 MHz	E5b 1201.5 MHz	E6 1278.75 MHz	
	-	-			
BeiDou	B1C 1575.42 MHz	B1I 1561 MHz	B2a 1176.45 MHz	B2b 1207.14 MHz	B3 1268.52 MHz
	-	•	•		
L-Band	L-Band 1542 MHz				
QZSS (Regional)	L1 1575.42 MHz	L2C 1227.6 MHz	L5 1176.45 MHz	L6 1278.75e6	
	-				
IRNSS (Regional)	L5 1176.45 MHz				
SBAS	L1/E1/B1 1575.42 MHz	L5/B2a/E5a 1176.45 MHz	G1 1602 MHz	G2 1248 MHz	G3 1207 MHz
	-	•	•		



GNSS Bands and Constellations



GNSS Electrical					
	GPS L5	BeiDou_B1	GPS_L1	GLONASS_G1	
Frequency (MHz)	1166-1186	1559-1563	1563-1587	1569-1610	
VSWR (max.)	2:1	1:1			
Efficiency (%)	41.7	28.8	52.2	54.9	
Average Gain (dB)	-3.80	-5.41	-2.83	-2.61	
Peak Gain (dBi)	2.07	2.61	2.61	2.06	
Axial Ratio (dB)	1.90	1.79	1.79	1.22	
PCO_x (cm)	1.03	1.36	1.38	1.37	
PCO_γ (cm)	-0.24	-0.05	-0.11	-0.09	
PCV (cm)	<b>PCV (cm)</b> 0.01		0.01	0.01	
Group Delay Mean (ns)	22.70	13.56	15.58	13.36	
Polarization	RHCP				
Impedance		50	Ω		

LNA and Filter Electrical Properties						
Frequency (MHz)	1176.45	5 1561 1575.4		1603		
Gain (dB)	29.2	28.2	27.5	27.1		
Noise Figure (dB)	2.4	2.4	2.4	2.5		
Out Of Band Rejection	-50dB for frequencies <1GHz -70dB for frequencies >1.7GHz					
Current Consumption(mA)	5					
Voltage in (V)	+ 1.8 to 5.5					

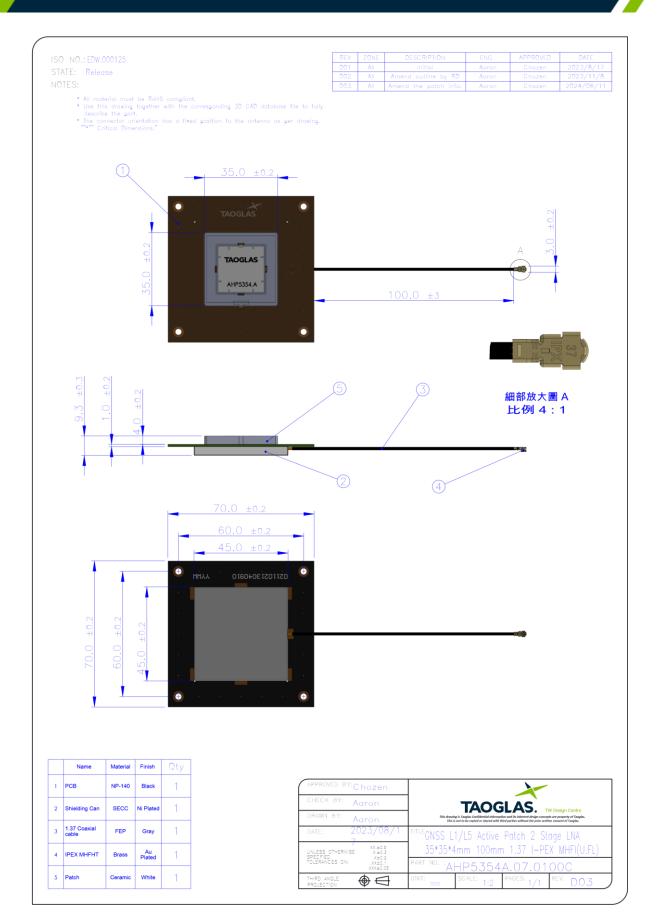


Mechanical			
Dimensions	35 x 35 x 4 mm		
Total Dimension (Including Shielding Case)	70 x 70 x 9mm		
Weight	TBD		
Material	Ceramic		
Connector	IPEX MHFI (U.FL)		
Cable	1.37mm Coaxial Cable		

Environmental			
Operation Temperature	-40°C to 85°C		
Storage Temperature	-40°C to 85°C		
Relative Humidity	Non-condensing 65°C 95% RH		





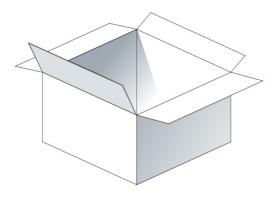




#### 1 PCS AHP5354A.07.0100C per PE Bag




60pcs AHP5354A.07.0100C per Carton Dimensions: 390 x 320 x 290 mm Weight: 6Kg







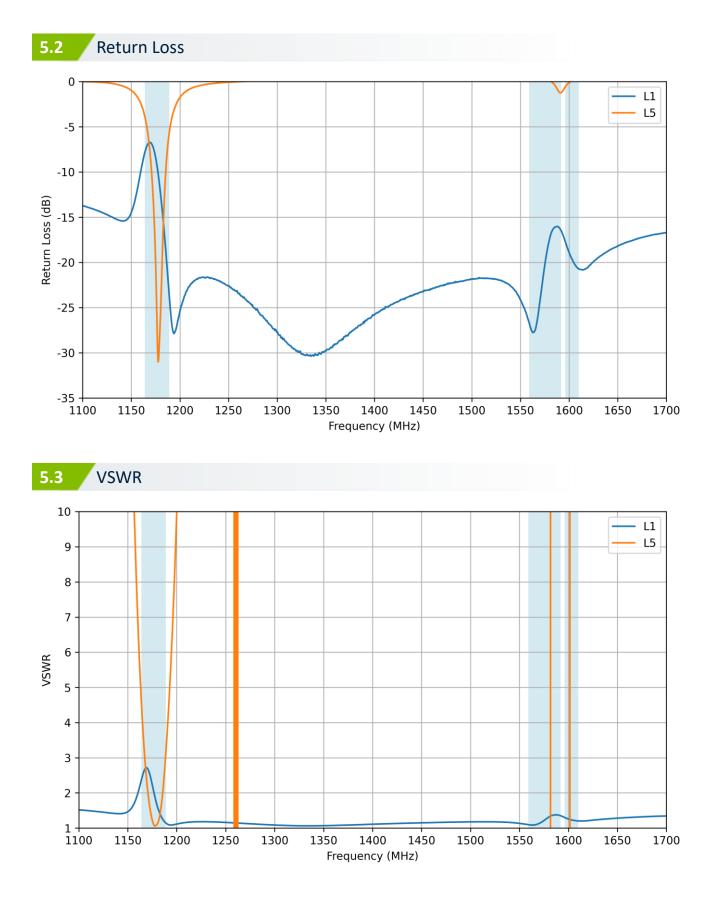




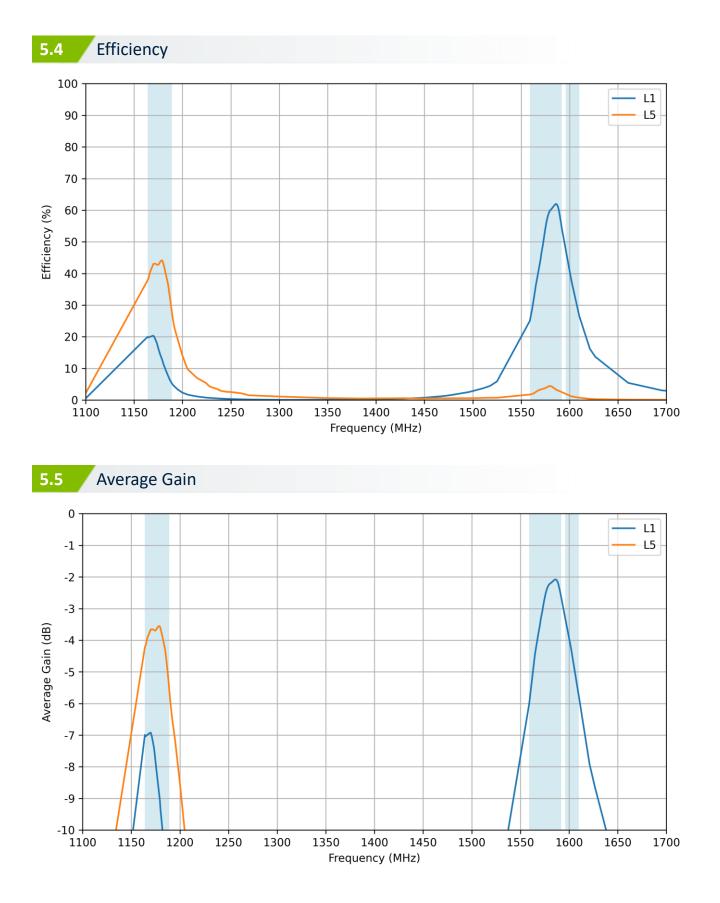


VNA Test Set-up

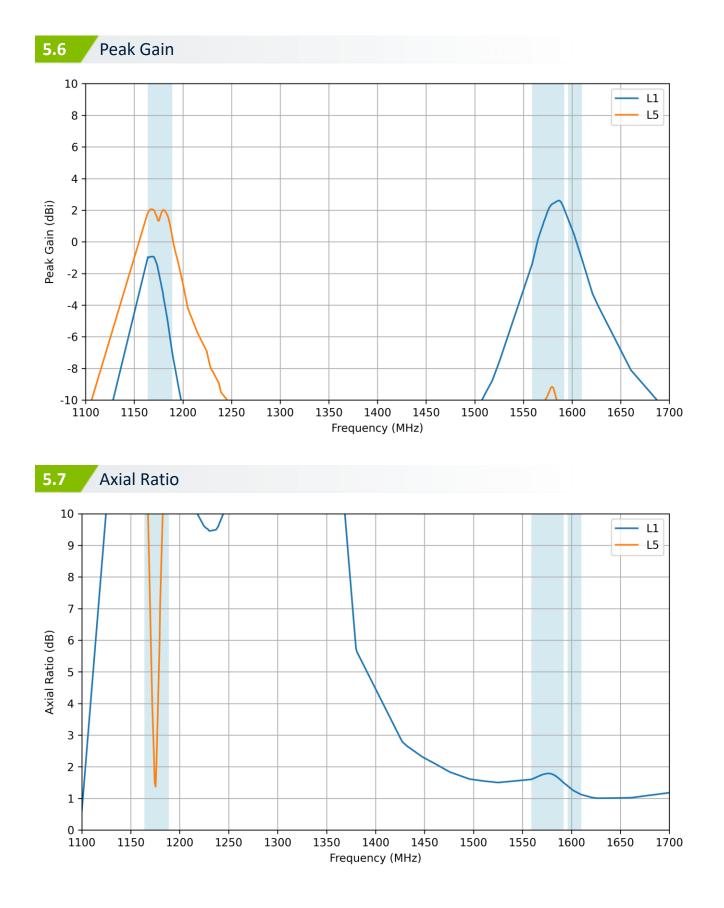














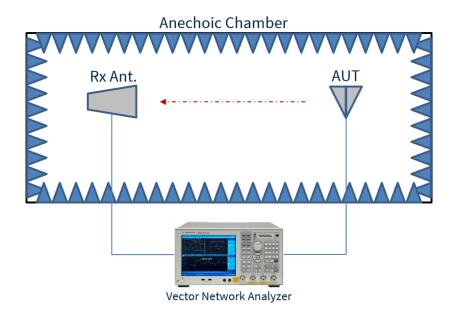








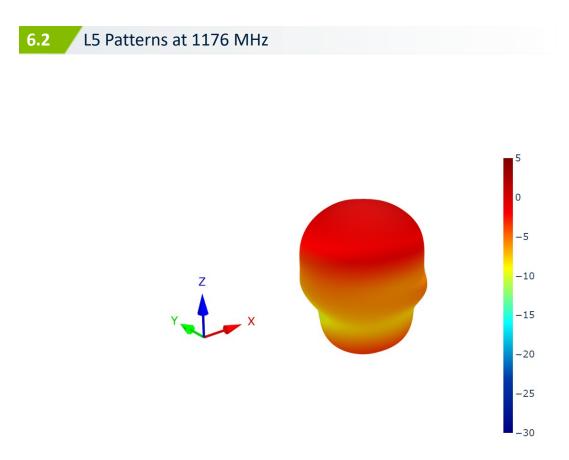
6.

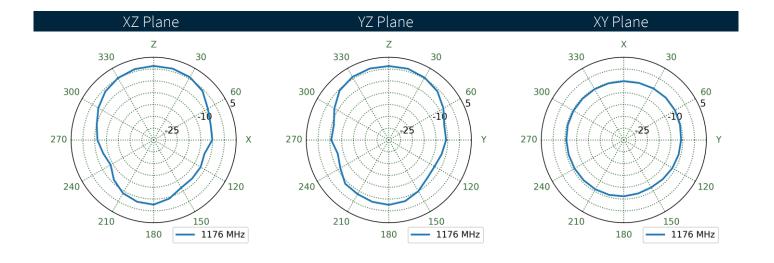




Chamber Test Set-up









-5

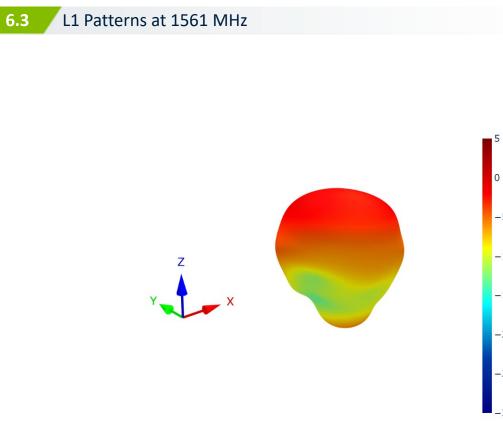
-10

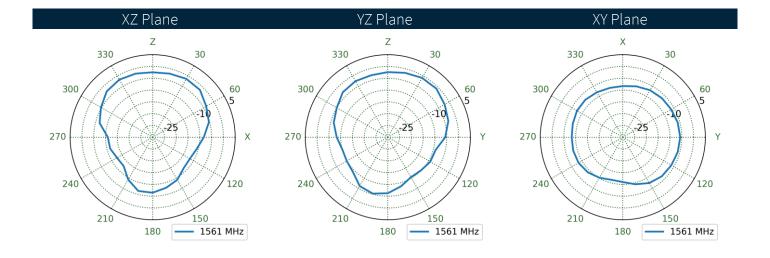
-15

-20

-25

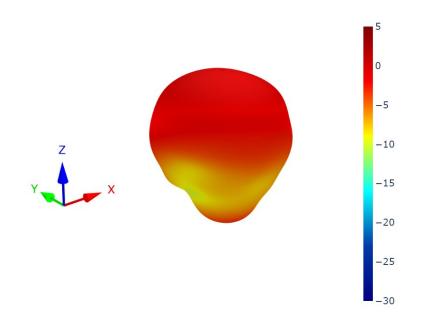
-30

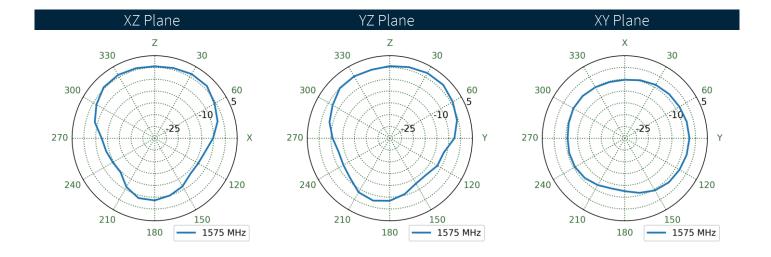










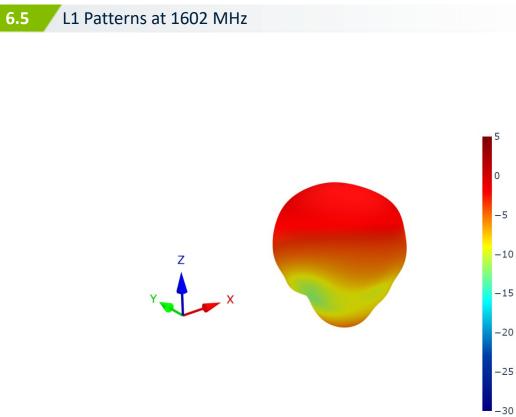


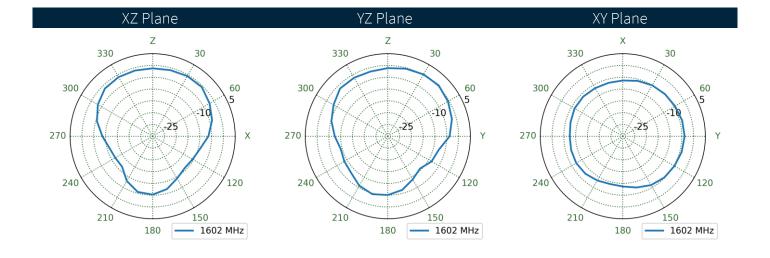


-20

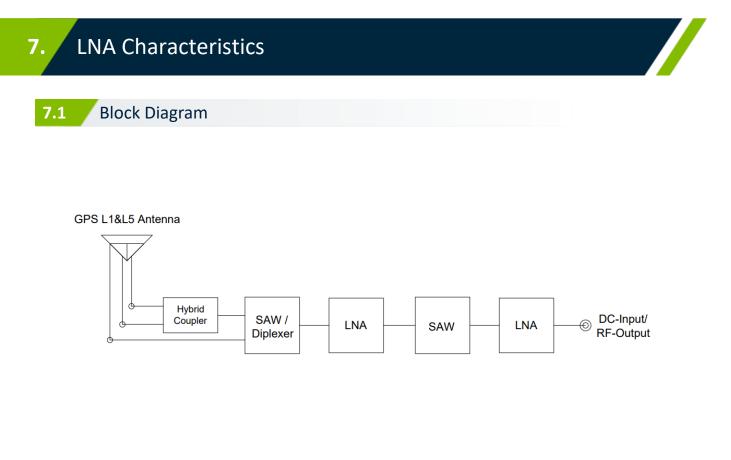
-25

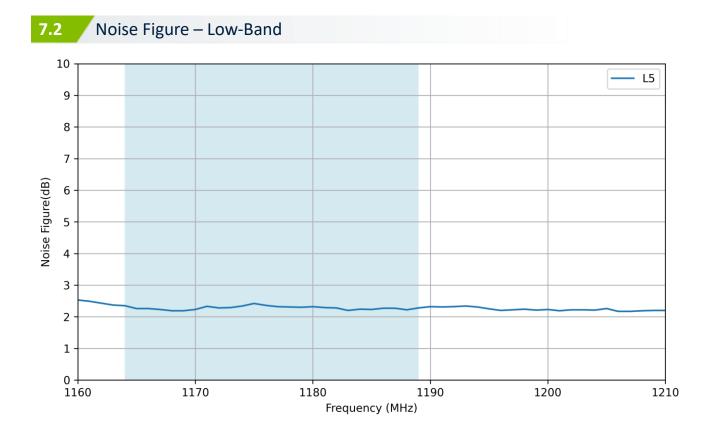
-30



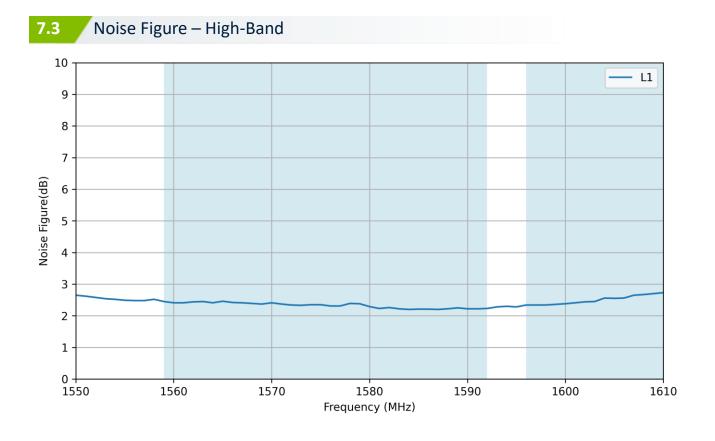


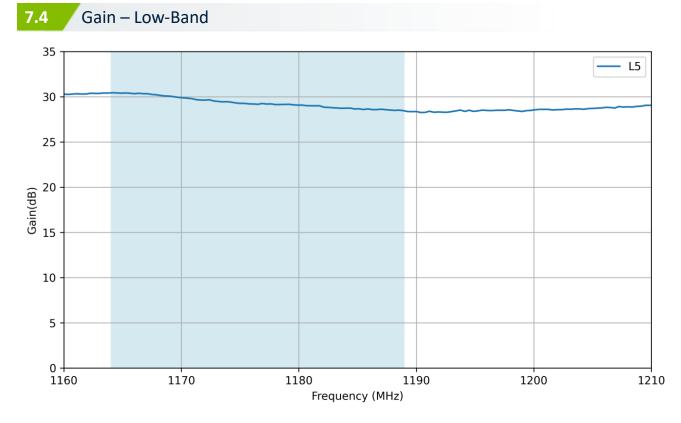




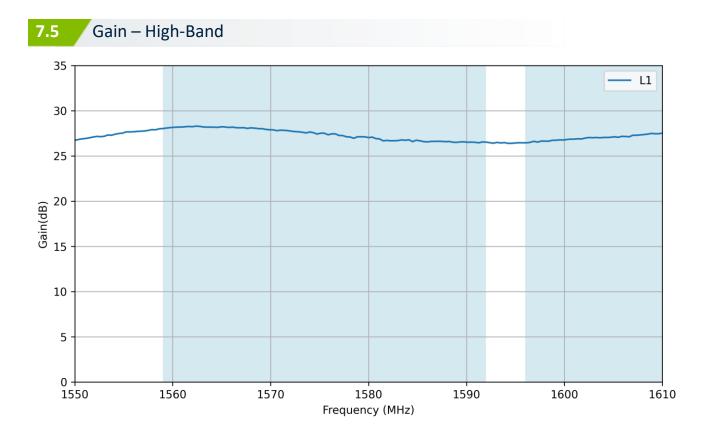




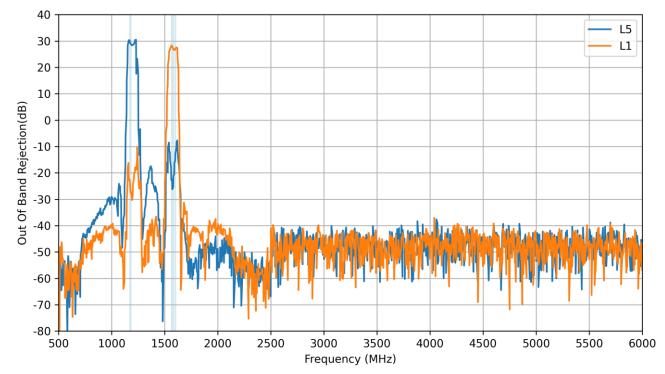














Changelog for the datasheet				
SPE-24-8-252 – AHP5354A.07.0100C				
Revision: A (Initial R	elease)			
Date:	2024-10-08			
Notes:	Initial Datashe	et Release		
Author:	Gary West			

#### **Previous Revisions**





# www.taoglas.com