



#### RJ45 ICM 1G Base-T PoE++

Part No: TMJK60-71KAONL

#### **Description:**

RJ45 connector with integrated magnetics 1G Base-T Single Port Tab-UP with right angle THT mount and LED

#### **Features:**

Long Body

Shielded EMI Finger

PoE++ (720mA)

3 Wire + Transformer

Industrial grade



1.	Introduction	3
2.	Specifications	4
3.	Mechanical	5
4.	Electrical	6
5.	Packaging	7
	Changelog	8

Taoglas makes no warranties based on the accuracy or completeness of the contents of this document and reserves the right to make changes to specifications and product descriptions at any time without notice. Taoglas reserves all rights to this document and the information contained herein. Reproduction, use or disclosure to third parties without express permission is strictly prohibited.













### 1. Introduction



The Taoglas TMJK60-71KAONL is a single-port, tab-up RJ45 Integrated Connector with a shielded EMI Finger long body design. It features a widely recognized footprint and a compatible package that aligns with industry standards for RJ45 Integrated Connectors, making it popular among users. This connector supports 1G Base-T connection and PoE++ applications.

**Typical Applications Include:** 

- Industrial Automation
- Hubs
- Routers
- Switches
- Wireless Access Points

Taoglas Magnetics offer an extensive product line of RJ45 Integrated Connectors designed for commercial and industrial grade applications, supporting 10/100 Base-T (Atmos100 Series) and 1G Base-T (Atmos1000 series). These surface mount or through-hole components provide reliable performance and maintain signal integrity that meets IEEE 802.3 standards, and they are UL certified. The Power over Ethernet options are also available including PoE, PoE+ and PoE++.

The majority of Taoglas RJ45 ICMs are manufactured with fully automated winding, assembly & testing to ensure consistent performance, quality and reliability while ensuring cost competitiveness for its customers. These products are fully compliant with the REACH and RoHS directive, and compatible with all major PHY vendors.

For customized products or support with integration, contact your regional Taoglas customer support team for further information.



# 2. Specifications

Electrical Performance @25°C			
Inductance	350uH Min @ 100KHz,0.1V,8mA DC BIAS		
Turns Ratio (±2%)	1CT:1CT		
Insertion Loss	1-100MHz: -1.0dB Max		
Return Loss (load 100 $\Omega$ )	1-30MHz: -18dB Min		
	30-60MHz: -16dB Min		
	60-80MHz: -12dB Min		
	80-100MHz: -10dB Min		
Crosstalk	1-100MHz: -30dB Min		
Common Mode Rejection	1-100MHz: -30dB Min		
Balanced DC Line Current	720mA Max @57VDC continuous		
	1.2A Max @57VDC For 200 Milliseconds		
Hi-Pot	1500Vrms Min @60Hz		

Environmental Specifications			
Operating Temperature	-40°C TO +85°C		

Material Specifications			
Housing	Thermoplastic PBT+30%G. F UL94V-0		
Shield	SUS 304 1/2EH Thickness=0.2mm		
Contact Material	Phosphor Bonze C5210R-EH Thickness=0.35mm		
Contact plating	Gold 6 micro-inches min. in contact area		
Pins	Brass C2680R-H Thickness=0.35mm		
Wave solder tip temperature	250°C, 5 Sec		

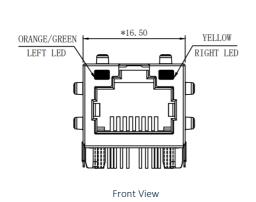
Compliance
IEEE 802.3af
RoHS Compliant

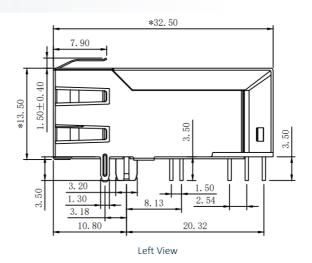
Storage requirements			
Humidity	MSL - 1		
Storage Temperature	-40°C TO +85°C		



## 3. Mechanical

#### 3.1 Mechanical Drawings

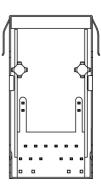




<b>Mechanical Specifications</b>			
Height	13.50 mm		
Width	16.50 mm		
Depth	32.50 mm		
Weight	8.9 g		
Mounting Style	Through Hole (THT)		
Mounting Angle	Right Angle		

TAOGLAS
TMJK60-71KAONL
DATE CODE

1.50±0.40

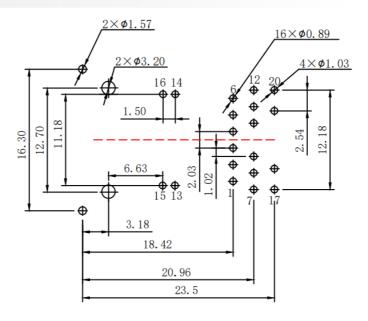


Dimensions are in millimeters with the following tolerances:  $X.XX = \pm 0.25$ 

Top View

Bottom View

## 3.2 PCB Layout



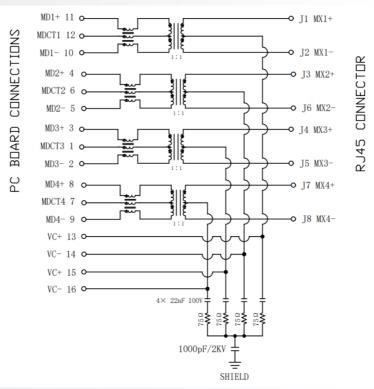
Suggested PCB Layout (Top View)

Dimensions are in millimeters with the following tolerances:  $X.XX = \pm 0.10$ 

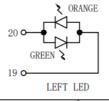


## 4. Electrical

#### 4.1 Electrical Drawings



#### 4.2 LED



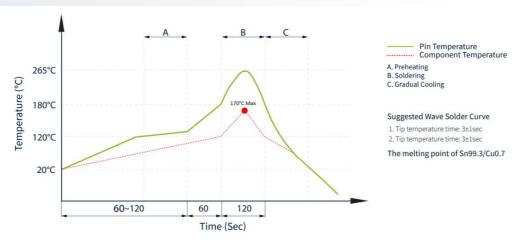
LED PO	COLOR		
PIN 20	PIN 19	COLOR	
+	-	GREEN	
-	+	ORANGE	



KIGHI LED				
COLOR	LED POLARITY			
LUK	COLOR	PIN 17	PIN 18	
LOW	YELLO	-	+	
	YEL	-	+	

Emitting Color	λp(nm)	VF@IF=20mA	IR @VR=5V
ORANGE/GREEN	610/565	1.8~2.6V	10 µA max
YELLOW	585	1.8~2.6V	10 µA max

### 4.3 Profile of Wave Solder



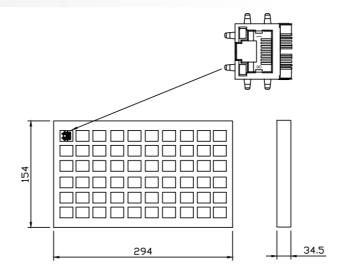


## 5. Packaging

#### **5.1** SPQ

1 tray = 60 pcs

Tray weight = 0.546 kg

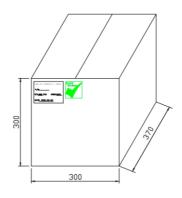


#### 5.2 Carton

1 Carton = 16 trays = 960 pcs

Carton dimensions = 300\*370\*300 mm

Carton Weight = 10.5 kg



### 5.3 Label

Taoglas Limited

P/N NO: XXXXXXXX

QYT: XXX PCS DC: XXXX

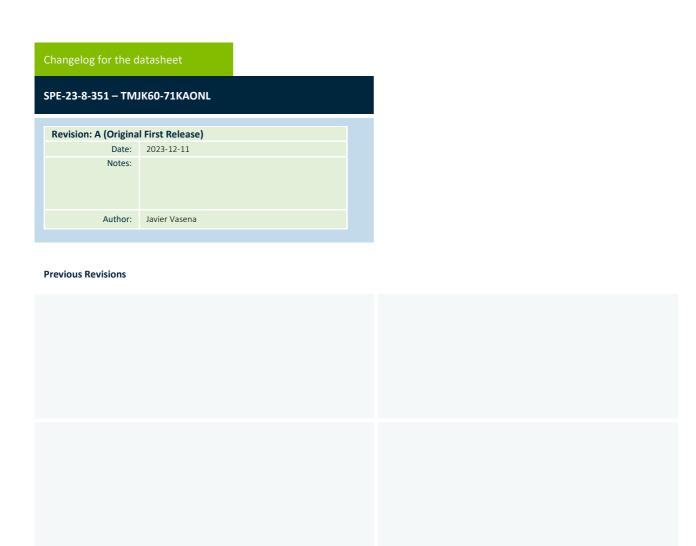
DATE: XXXX-XX-XX

SPQ Label (8x4cm)

Carton Label (8x4cm)



# Changelog







www.taoglas.com

